



GATE 2022 General Aptitude (GA)

Q.1 – Q.5 Carry ONE mark each.

Q.1	After playing hours of tennis, I am feeling tired to walk back.
(A)	too / too
(B)	too / two
(C)	two / two
(D)	two / too

Q.2	The average of the monthly salaries of M, N and S is \gtrless 4000. The average of the monthly salaries of N, S and P is \gtrless 5000. The monthly salary of P is \gtrless 6000. What is the monthly salary of M as a percentage of the monthly salary of P?
(A)	50%
(B)	75%
(C)	100%
(D)	125%





Q.3	A person travelled 80 km in 6 hours. If the person travelled the first part with a uniform speed of 10 kmph and the remaining part with a uniform speed of 18 kmph. What percentage of the total distance is travelled at a uniform speed of 10 kmph?
(A)	28.25
(B)	37.25
(C)	43.75
(D)	50.00

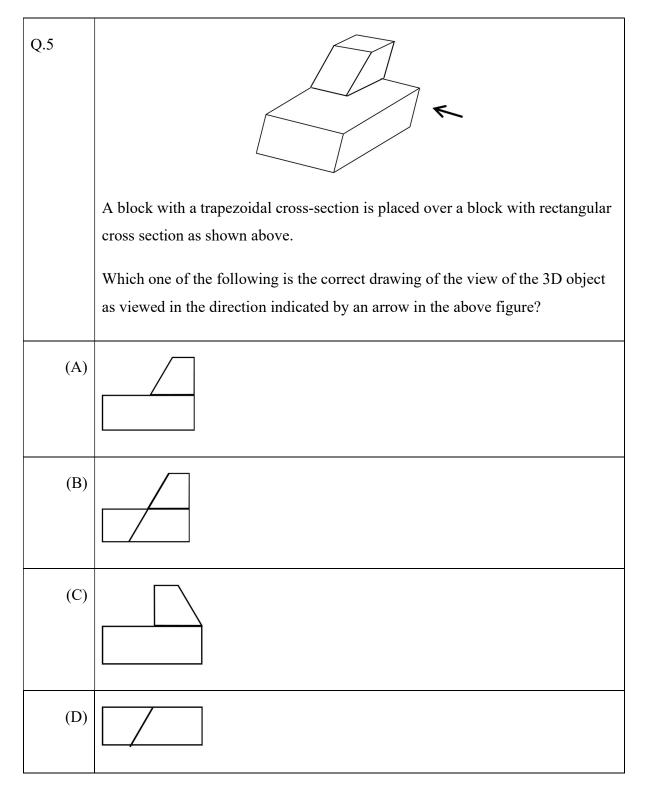




Q.4	Four girls P, Q, R and S are studying languages in a University. P is learningFrench and Dutch. Q is learning Chinese and Japanese. R is learning Spanishand French. S is learning Dutch and Japanese.Given that: French is easier than Dutch; Chinese is harder than Japanese; Dutchis easier than Japanese, and Spanish is easier than French.Based on the above information, which girl is learning the most difficult pair of
	languages?
(A)	Р
(B)	Q
(C)	R
(D)	S









Г



٦

GATE 2022 (ME Set-1) Mechanical Engineering

Q. 6 – Q. 10 Carry TWO marks each.

Q.6	Humans are naturally compassionate and honest. In a study using strategically placed wallets that appear "lost", it was found that wallets with money are more likely to be returned than wallets without money. Similarly, wallets that had a key and money are more likely to be returned than wallets with the same amount of money alone. This suggests that the primary reason for this behavior is compassion and empathy. Which one of the following is the CORRECT logical inference based on the information in the above passage?
(A)	Wallets with a key are more likely to be returned because people do not care about money
(B)	Wallets with a key are more likely to be returned because people relate to suffering of others
(C)	Wallets used in experiments are more likely to be returned than wallets that are really lost
(D)	Money is always more important than keys





Q.7	A rhombus is formed by joining the midpoints of the sides of a unit square.
	What is the diameter of the largest circle that can be inscribed within the
	rhombus?
(A)	$\frac{1}{\sqrt{2}}$
(B)	$\frac{1}{2\sqrt{2}}$
(C)	$\sqrt{2}$
(D)	$2\sqrt{2}$

ME-1





Q.8	An equilateral triangle, a square and a circle have equal areas.
	What is the ratio of the perimeters of the equilateral triangle to square to circle?
(A)	$3\sqrt{3}:2:\sqrt{\pi}$
(B)	$\sqrt{(3\sqrt{3})}: 2: \sqrt{\pi}$
(C)	$\sqrt{(3\sqrt{3})}:4:2\sqrt{\pi}$
(D)	$\sqrt{(3\sqrt{3})}:2:2\sqrt{\pi}$





Q.9	Given below are three conclusions drawn based on the following three statements.
	Statement 1: All teachers are professors.
	Statement 2: No professor is a male.
	Statement 3: Some males are engineers.
	Conclusion I: No engineer is a professor.
	Conclusion II: Some engineers are professors.
	Conclusion III: No male is a teacher.
	Which one of the following options can be logically inferred?
(A)	Only conclusion III is correct
(B)	Only conclusion I and conclusion II are correct
(C)	Only conclusion II and conclusion III are correct
(D)	Only conclusion I and conclusion III are correct





Q.10	In a 12-hour clock that runs correctly, how many times do the second, minute, and hour hands of the clock coincide, in a 12-hour duration from 3 PM in a day to 3 AM the next day?
(A)	11
(B)	12
(C)	144
(D)	2



Τ



GATE 2022 (ME Set-1) Mechanical Engineering

Q.11 - 35 Carry ONE mark each.

Q.11	The limit
	$p = \lim_{x \to \pi} \left(\frac{x^2 + \alpha x + 2\pi^2}{x - \pi + 2\sin x} \right)$
	has a finite value for a real α . The value of α and the corresponding limit p are
(A)	$\alpha = -3\pi$, and $p = \pi$
(B)	$\alpha = -2\pi$, and $p = 2\pi$
(C)	$\alpha = \pi$, and $p = \pi$
(D)	$\alpha = 2\pi$, and $p = 3\pi$

Q.12	Solution of $\nabla^2 T = 0$ in a square domain $(0 < x < 1 \text{ and } 0 < y < 1)$ with boundary conditions:
	T(x,0) = x; T(0,y) = y; T(x,1) = 1 + x; T(1,y) = 1 + y
	is
(A)	T(x,y) = x - xy + y
(B)	T(x,y) = x + y
(C)	T(x,y) = -x + y

ME-1



-



(D)
$$T(x, y) = x + xy + y$$

Q.13	Given a function $\varphi = \frac{1}{2}(x^2 + y^2 + z^2)$ in three-dimensional Cartesian space, the value of the surface integral
	$\oint\!$
	where S is the surface of a sphere of unit radius and $\hat{\mathbf{n}}$ is the outward unit normal vector on S, is
(A)	4π
(B)	3π
(C)	4π/3
(D)	0

Q.14	The Fourier series expansion of x^3 in the interval $-1 \le x < 1$ with periodic continuation has
(A)	only sine terms
(B)	only cosine terms
(C)	both sine and cosine terms
(D)	only sine terms and a non-zero constant









Q.15	If $\mathbf{A} = \begin{bmatrix} 10 & 2k+5\\ 3k-3 & k+5 \end{bmatrix}$ is a symmetric matrix, the value of k is
(A)	8
(B)	5
(C)	-0.4
(D)	$\frac{1+\sqrt{1561}}{12}$



Τ

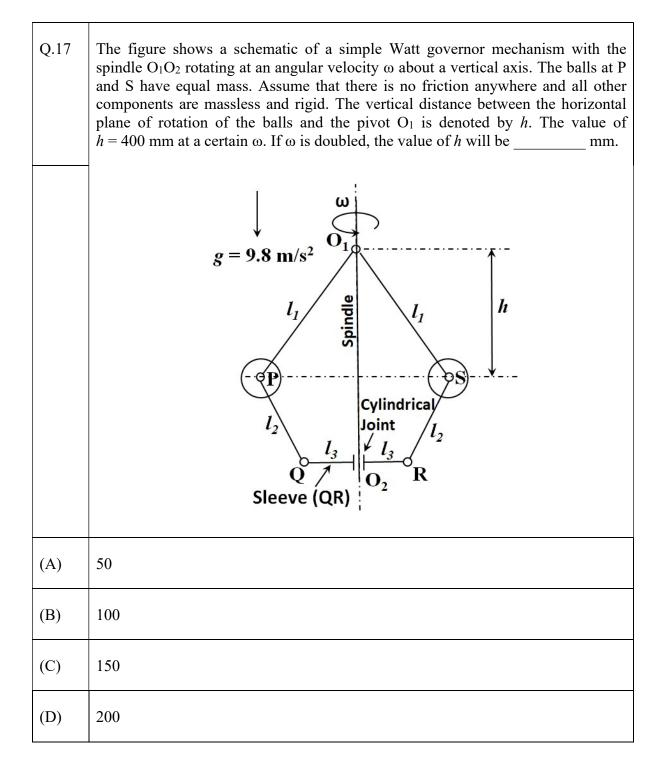
Γ



Q.16	A uniform light slender beam AB of section modulus <i>EI</i> is pinned by a frictionless joint A to the ground and supported by a light inextensible cable CB to hang a weight <i>W</i> as shown. If the maximum value of <i>W</i> to avoid buckling of the beam AB is obtained as $\beta \pi^2 EI$, where π is the ratio of circumference to diameter of a circle, then the value of β is
(A)	0.0924 m ⁻²
(B)	0.0713 m ⁻²
(C)	0.1261 m ⁻²
(D)	0.1417 m ⁻²









E.



Q.18	A square threaded screw is used to lift a load W by applying a force F . Efficiency of square threaded screw is expressed as
(A)	The ratio of work done by W per revolution to work done by F per revolution
(B)	W/F
(C)	F/W
(D)	The ratio of work done by F per revolution to work done by W per revolution

Q.19	A CNC worktable is driven in a linear direction by a lead screw connected directly to a stepper motor. The pitch of the lead screw is 5 mm. The stepper motor completes one full revolution upon receiving 600 pulses. If the worktable speed is 5 m/minute and there is no missed pulse, then the pulse rate being received by the stepper motor is
(A)	20 kHz
(B)	10 kHz
(C)	3 kHz
(D)	15 kHz





Q.20	The type of fit between a mating shaft of diameter $25.0^{-0.010}$ mm and a hole of diameter $25.015^{-0.015}$ mm is
(A)	Clearance
(B)	Transition
(C)	Interference
(D)	Linear

Q.21	In a linear programming problem, if a resource is not fully utilized, the shadow price of that resource is
(A)	positive
(B)	negative
(C)	zero
(D)	infinity





Q.22	Which one of the following is NOT a form of inventory?
(A)	Raw materials
(B)	Work-in-process materials
(C)	Finished goods
(D)	CNC Milling Machines

Q.23	The Clausius inequality holds good for
(A)	any process
(B)	any cycle
(C)	only reversible process
(D)	only reversible cycle



Γ



٦

Q.24	A tiny temperature probe is fully immersed in a flowing fluid and is moving with zero relative velocity with respect to the fluid. The velocity field in the fluid is $\vec{V} = (2x)\hat{i} + (y+3t)\hat{j}$, and the temperature field in the fluid is $T = 2x^2 + xy + 4t$, where x and y are the spatial coordinates, and t is the time. The time rate of change of temperature recorded by the probe at $(x = 1, y = 1, t = 1)$ is
(A)	4
(B)	0
(C)	18
(D)	14

Q.25	In the following two-dimensional momentum equation for natural convection over a surface immersed in a quiescent fluid at temperature T_{∞} (g is the gravitational acceleration, β is the volumetric thermal expansion coefficient, $\boldsymbol{\nu}$ is the kinematic viscosity, u and v are the velocities in x and y directions, respectively, and T is the temperature)
	$u\frac{\partial u}{\partial x}+v\frac{\partial u}{\partial y}=g\beta(T-T_{\infty})+\boldsymbol{\nu}\frac{\partial^{2}u}{\partial y^{2}},$
	the term $g\beta(T - T_{\infty})$ represents
(A)	Ratio of inertial force to viscous force.
(B)	Ratio of buoyancy force to viscous force.
(C)	Viscous force per unit mass.



-



_

_

(D)	Buoyancy force per unit mass.
-----	-------------------------------

Q.26	Assuming the material considered in each statement is homogeneous, isotropic, linear elastic, and the deformations are in the elastic range, which one or more of the following statement(s) is/are TRUE?
(A)	A body subjected to hydrostatic pressure has no shear stress.
(B)	If a long solid steel rod is subjected to tensile load, then its volume increases.
(C)	Maximum shear stress theory is suitable for failure analysis of brittle materials.
(D)	If a portion of a beam has zero shear force, then the corresponding portion of the elastic curve of the beam is always straight.

Q.27	Which of the following heat treatment processes is/are used for surface hardening of steels?
(A)	Carburizing
(B)	Cyaniding
(C)	Annealing
(D)	Carbonitriding





Q.28	Which of the following additive manufacturing technique(s) can use a wire as a feedstock material?
(A)	Stereolithography
(B)	Fused deposition modeling
(C)	Selective laser sintering
(D)	Directed energy deposition processes

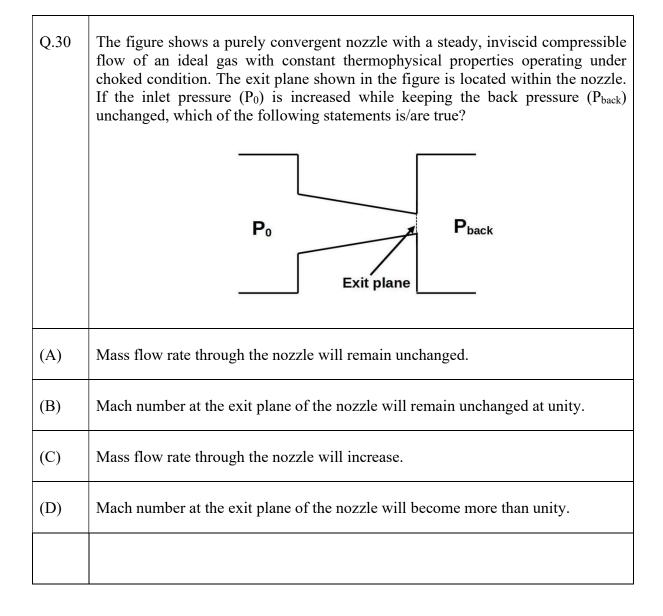
Q.29	Which of the following methods can improve the fatigue strength of a circular mild steel (MS) shaft?
(A)	Enhancing surface finish
(B)	Shot peening of the shaft
(C)	Increasing relative humidity
(D)	Reducing relative humidity





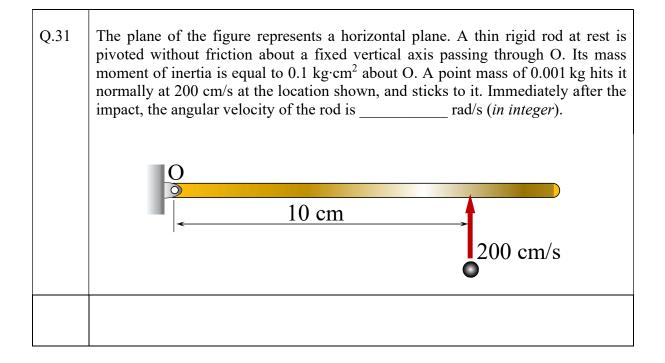














Q.32 A rigid uniform annular disc is pivoted on a knife edge A in a uniform gravitational field as shown, such that it can execute small amplitude simple harmonic motion in the plane of the figure without slip at the pivot point. The inner radius r and outer radius R are such that $r^2 = R^2/2$, and the acceleration due to gravity is g. If the time period of small amplitude simple harmonic motion is given by $T = \beta \pi \sqrt{R/g}$, where π is the ratio of circumference to diameter of a circle, then $\beta = _$ (round off to 2 decimal places).

Q.33	Electrochemical machining operations are performed with tungsten as the tool, and copper and aluminum as two different workpiece materials. Properties of copper and aluminum are given in the table below.			
	Material	Atomic mass (amu)	Valency	Density (g/cm ³)
	Copper	63	2	9
	Aluminum	27	3	2.7
	Ignore overpotentials, and assume that current efficiency is 100% for both the workpiece materials. Under identical conditions, if the material removal rate (MRR) of copper is 100 mg/s, the MRR of aluminum will be mg/s (<i>round-off to two decimal places</i>).			





Q.34	A polytropic process is carried out from an initial pressure of 110 kPa and volume of 5 m ³ to a final volume of 2.5 m ³ . The polytropic index is given by $n = 1.2$. The absolute value of the work done during the process is kJ (<i>round off to 2 decimal places</i>).

Q.35A flat plate made of cast iron is exposed to a solar flux of 600 W/m² at an ambient
temperature of 25 °C. Assume that the entire solar flux is absorbed by the plate.Cast iron has a low temperature absorptivity of 0.21. Use Stefan-Boltzmann
constant = 5.669×10^{-8} W/m²-K⁴. Neglect all other modes of heat transfer except
radiation.Under the aforementioned conditions, the radiation equilibrium temperature of the
plate is ______ °C (round off to the nearest integer).





Q.36 – Q.65 Carry TWO marks Each

Q.36	The value of the integral
	$\oint \left(\frac{6z}{2z^4 - 3z^3 + 7z^2 - 3z + 5}\right) \mathrm{d}z$
	evaluated over a counter-clockwise circular contour in the complex plane enclosing only the pole $z = i$, where <i>i</i> is the imaginary unit, is
(A)	$(-1+i) \pi$
(B)	$(1+i) \pi$
(C)	$2(1-i)\pi$
(D)	$(2+i)\pi$

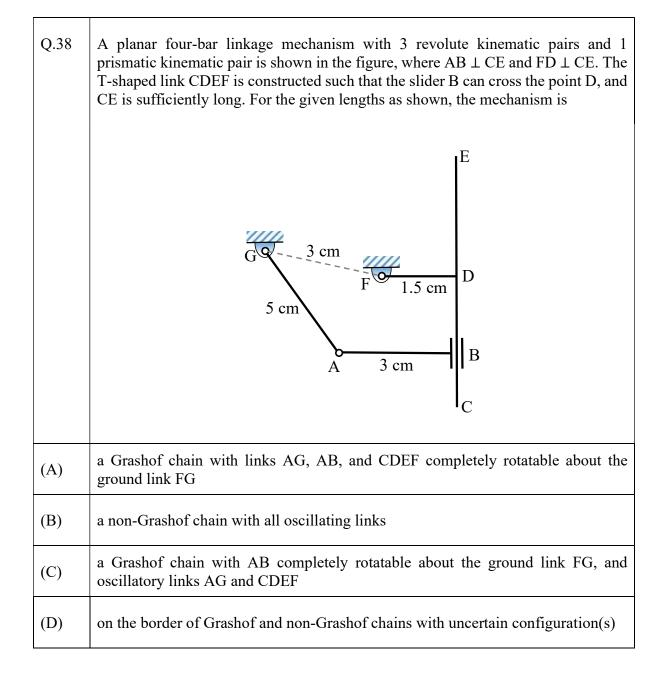




Q.37	An L-shaped elastic member ABC with slender arms AB and BC of uniform cross- section is clamped at end A and connected to a pin at end C. The pin remains in continuous contact with and is constrained to move in a smooth horizontal slot. The section modulus of the member is same in both the arms. The end C is subjected to a horizontal force P and all the deflections are in the plane of the figure. Given the length AB is 4a and length BC is a, the magnitude and direction of the normal force on the pin from the slot, respectively, are
(A)	3P/8, and downwards
(B)	5P/8, and upwards
(C)	<i>P</i> /4, and downwards
(D)	3P/4, and upwards











٦

Q.39	Consider a forced single degree-of-freedom system governed by $\ddot{x}(t) + 2\zeta\omega_n\dot{x}(t) + \omega_n^2x(t) = \omega_n^2\cos(\omega t)$, where ζ and ω_n are the damping ratio and undamped natural frequency of the system, respectively, while ω is the forcing frequency. The amplitude of the forced steady state response of this system is given by $[(1 - r^2)^2 + (2\zeta r)^2]^{-1/2}$, where $r = \omega/\omega_n$. The peak amplitude of this response occurs at a frequency $\omega = \omega_p$. If ω_d denotes the damped natural frequency of this system, which one of the following options is true?
(A)	$\omega_p < \omega_d < \omega_n$
(B)	$\omega_p = \omega_d < \omega_n$
(C)	$\omega_d < \omega_n = \omega_p$
(D)	$\omega_d < \omega_n < \omega_p$



Ι



Q.40	A bracket is attached to a vertical column by means of two identical rivets U and V separated by a distance of $2a = 100$ mm, as shown in the figure. The permissible shear stress of the rivet material is 50 MPa. If a load $P = 10$ kN is applied at an eccentricity $e = 3\sqrt{7} a$, the minimum cross-sectional area of each of the rivets to avoid failure is mm ² .
(A)	800
(B)	25
(C)	$100\sqrt{7}$
(D)	200





Q.41	In Fe-Fe ₃ C phase diagram, the eutectoid composition is 0.8 weight % of carbon at 725 °C. The maximum solubility of carbon in α -ferrite phase is 0.025 weight % of carbon. A steel sample, having no other alloying element except 0.5 weight % of carbon, is slowly cooled from 1000 °C to room temperature. The fraction of pro-eutectoid α -ferrite in the above steel sample at room temperature is
(A)	0.387
(B)	0.864
(C)	0.475
(D)	0.775





Q.42 Activities A to K are required to complete a project. The time estimates and the immediate predecessors of these activities are given in the table. If the project is to be completed in the minimum possible time, the latest finish time for the activity G is _____ hours.

		Activity	Time (hours)	Immediate predecessors —
		Α	2	
		В	3	—
		С	2	_
		D	4	A
		E	5	В
		F	4	В
		G	3	C
		Н	10	D, E
		Ι	5	F
		J	8	G
		K	3	H, I, J
(A)	5			
(B)	10			
(C)	8			
(D)	9			
	1			









Q.43	A solid spherical bead of lead (uniform density = 11000 kg/m ³) of diameter $d = 0.1$ mm sinks with a constant velocity V in a large stagnant pool of a liquid (dynamic viscosity = 1.1×10^{-3} kg·m ⁻¹ ·s ⁻¹). The coefficient of drag is given by $c_D = \frac{24}{\text{Re}}$, where the Reynolds number (Re) is defined on the basis of the diameter of the bead. The drag force acting on the bead is expressed as $D = (c_D)(0.5\rho V^2) \left(\frac{\pi d^2}{4}\right)$, where ρ is the density of the liquid. Neglect the buoyancy force. Using $g = 10$ m/s ² , the velocity V is m/s.
(A)	$\frac{1}{24}$
(B)	$\frac{1}{6}$
(C)	$\frac{1}{18}$
(D)	$\frac{1}{12}$

Q.44	Consider steady, one-dimensional compressible flow of a gas in a pipe of diameter 1 m. At one location in the pipe, the density and velocity are 1 kg/m ³ and 100 m/s, respectively. At a downstream location in the pipe, the velocity is 170 m/s. If the pressure drop between these two locations is 10 kPa, the force exerted by the gas on the pipe between these two locations is N.
(A)	$350\pi^2$
(B)	750π
(C)	1000π





(D)

Q.45	Consider a rod of uniform thermal conductivity whose one end $(x = 0)$ is insulated and the other end $(x = L)$ is exposed to flow of air at temperature T_{∞} with convective heat transfer coefficient <i>h</i> . The cylindrical surface of the rod is insulated so that the heat transfer is strictly along the axis of the rod. The rate of internal heat generation per unit volume inside the rod is given as
	$\dot{q} = \cos\frac{2\pi x}{L}.$
	The steady state temperature at the mid-location of the rod is given as T_A . What will be the temperature at the same location, if the convective heat transfer coefficient increases to $2h$?
(A)	$T_A + \frac{\dot{q}L}{2h}$
(B)	$2T_A$
(C)	T_A
(D)	$T_A \left(1 - \frac{\dot{q}L}{4\pi h} \right) + \frac{\dot{q}L}{4\pi h} T_{\infty}$



Г



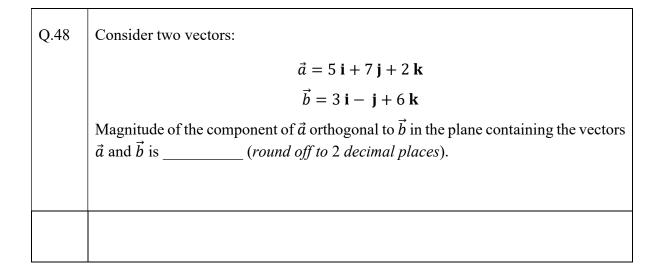
٦

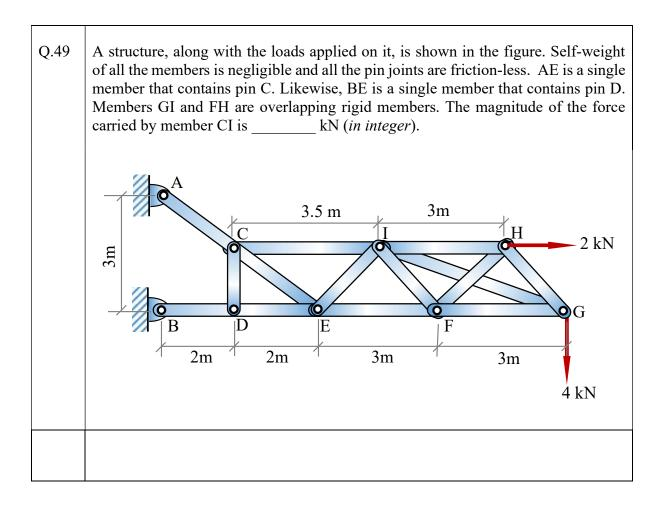
Q.46	The system of linear equations in real (x, y) given by						
	$\begin{pmatrix} x & y \end{pmatrix} \begin{bmatrix} 2 & 5 - 2\alpha \\ \alpha & 1 \end{bmatrix} = \begin{pmatrix} 0 & 0 \end{pmatrix}$						
	involves a real parameter α and has infinitely many non-trivial solutions for special value(s) of α . Which one or more among the following options is/are non-trivial solution(s) of (x, y) for such special value(s) of α ?						
(A)	$x=2, \qquad y=-2$						
(B)	x = -1, y = 4						
(C)	$x = 1, \qquad y = 1$						
(D)	$x=4, \qquad y=-2$						

Q.47	Let a random variable X follow Poisson distribution such that					
	Prob(X = 1) = Prob(X = 2).					
	The value of $Prob(X = 3)$ is (round off to 2 decimal places).					



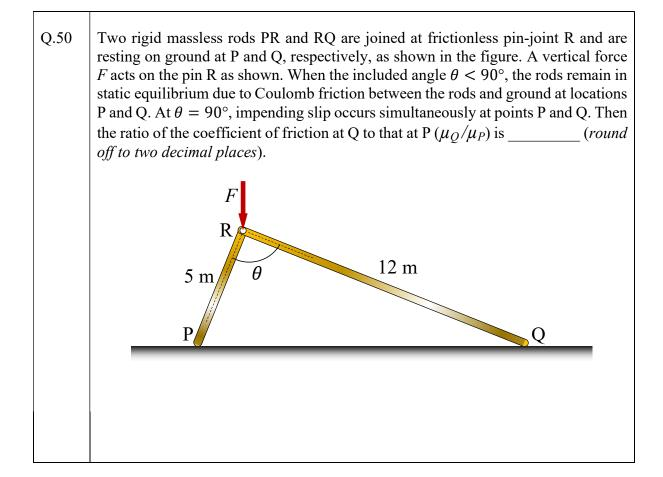
















Q.51 A cylindrical disc of mass m = 1 kg and radius r = 0.15 m was spinning at $\omega = 5$ rad/s when it was placed on a flat horizontal surface and released (refer to the figure). Gravity g acts vertically downwards as shown in the figure. The coefficient of friction between the disc and the surface is finite and positive. Disregarding any other dissipation except that due to friction between the disc and the surface, the horizontal velocity of the center of the disc, when it starts rolling without slipping, will be ______ m/s (*round off to 2 decimal places*).

Q.52	A thin-walled cylindrical pressure vessel has mean wall thickness of t and nominal radius of r . The Poisson's ratio of the wall material is 1/3. When it was subjected to some internal pressure, its nominal perimeter in the cylindrical portion increased by 0.1% and the corresponding wall thickness became \bar{t} . The corresponding change in the wall thickness of the cylindrical portion, i.e. $100 \times (\bar{t} - t)/t$, is% (round off to 3 decimal places).





- Q.53 A schematic of an epicyclic gear train is shown in the figure. The sun (gear 1) and planet (gear 2) are external, and the ring gear (gear 3) is internal. Gear 1, gear 3 and arm OP are pivoted to the ground at O. Gear 2 is carried on the arm OP via the pivot joint at P, and is in mesh with the other two gears. Gear 2 has 20 teeth and gear 3 has 80 teeth. If gear 1 is kept fixed at 0 rpm and gear 3 rotates at 900 rpm counter clockwise (ccw), the magnitude of angular velocity of arm OP is _____rpm (*in integer*).
- Q.54 Under orthogonal cutting condition, a turning operation is carried out on a metallic workpiece at a cutting speed of 4 m/s. The orthogonal rake angle of the cutting tool is 5°. The uncut chip thickness and width of cut are 0.2 mm and 3 mm, respectively. In this turning operation, the resulting friction angle and shear angle are 45° and 25°, respectively. If the dynamic yield shear strength of the workpiece material under this cutting condition is 1000 MPa, then the cutting force is ______N (*round off to one decimal place*).
- Q.55 A 1 mm thick cylindrical tube, 100 mm in diameter, is orthogonally turned such that the entire wall thickness of the tube is cut in a single pass. The axial feed of the tool is 1 m/minute and the specific cutting energy (u) of the tube material is





GATE 2022 (ME Set-1) Mechanical Engineering

6 J/mm³. Neglect contribution of feed force towards power. The power required to carry out this operation is _____ kW (round off to one decimal place).

Q.56	A 4 mm thick aluminum sheet of width $w = 100$ mm is rolled in a two-roll mill of roll diameter 200 mm each. The workpiece is lubricated with a mineral oil, which gives a coefficient of friction, $\mu = 0.1$. The flow stress (σ) of the material in MPa is $\sigma = 207 + 414 \varepsilon$, where ε is the true strain. Assuming rolling to be a plane strain deformation process, the roll separation force (<i>F</i>) for maximum permissible draft (thickness reduction) is kN (<i>round off to the nearest integer</i>).
	Use: $F = 1.15 \overline{\sigma} \left(1 + \frac{\mu L}{2\overline{h}}\right) wL$, where $\overline{\sigma}$ is average flow stress, L is roll-workpiece contact length, and \overline{h} is the average sheet thickness.

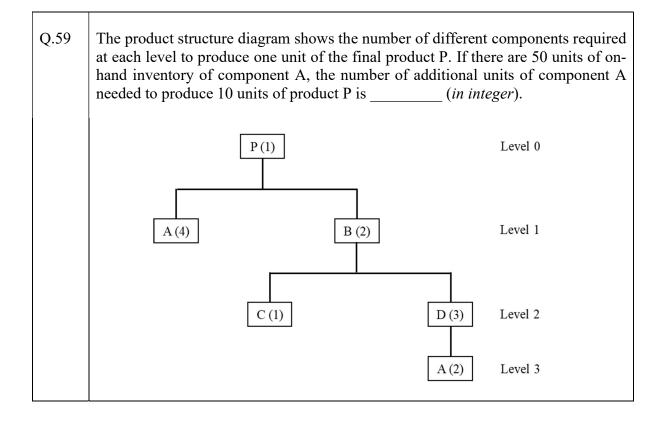
Q.57	Two mild steel plates of similar thickness, in butt-joint configuration, are welded by gas tungsten arc welding process using the following welding parameters.						
	Welding voltage 20 V						
	Welding current 150 A						
	Welding speed 5 mm/s						
	A filler wire of the same mild steel material having 3 mm diameter is used in the welding process. The filler wire feed rate is selected such that the final weld bear is composed of 60% volume of filler and 40% volume of plate material. The herequired to melt the mild steel material is 10 J/mm ³ . The heat transfer factor is 0 and melting factor is 0.6. The feed rate of the filler wire is mm/s (<i>rour off to one decimal place</i>).						

	-	An assignment problem is solved to minimize the total processing time of four jobs $(1, 2, 3 \text{ and } 4)$ on four different machines such that each job is processed exactly by
--	---	---





one machine and each machine processes exactly one job. The minimum total processing time is found to be 500 minutes. Due to a change in design, the processing time of Job 4 on each machine has increased by 20 minutes. The revised minimum total processing time will be minutes (<i>in integer</i>).



Q.60 Consider a one-dimensional steady heat conduction process through a solid slab of thickness 0.1 m. The higher temperature side A has a surface temperature of 80 °C, and the heat transfer rate per unit area to low temperature side B is 4.5 kW/m². The thermal conductivity of the slab is 15 W/m.K. The rate of entropy generation per unit area during the heat transfer process is _____ W/m².K (*round off to 2 decimal places*).





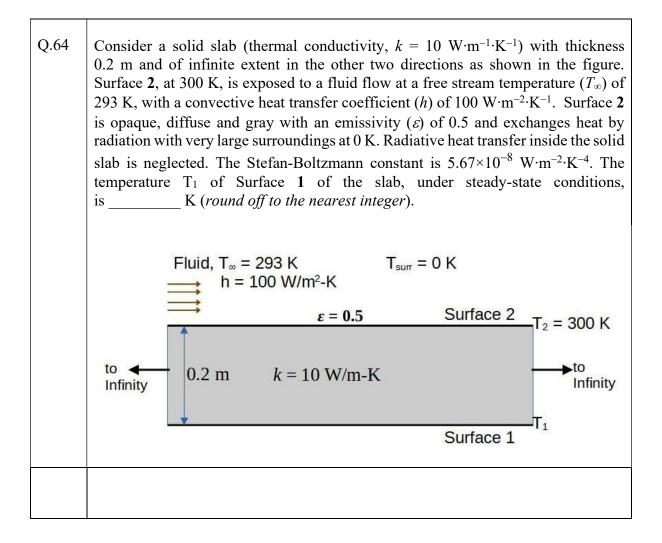
Q.61	In a steam power plant based on Rankine cycle, steam is initially expanded in a high-pressure turbine. The steam is then reheated in a reheater and finally expanded in a low-pressure turbine. The expansion work in the high-pressure turbine is 400 kJ/kg and in the low-pressure turbine is 850 kJ/kg, whereas the pump work is 15 kJ/kg. If the cycle efficiency is 32%, the heat rejected in the condenser is kJ/kg (round off to 2 decimal places).

Q.62	An engine running on an air standard Otto cycle has a displacement volume 250 cm ³ and a clearance volume 35.7 cm ³ . The pressure and temperature at the beginning of the compression process are 100 kPa and 300 K, respectively. Heat transfer during constant-volume heat addition process is 800 kJ/kg. The specific heat at constant volume is 0.718 kJ/kg.K and the ratio of specific heats at constant pressure and constant volume is 1.4. Assume the specific heats to remain constant during the cycle. The maximum pressure in the cycle is kPa (<i>round off to the nearest integer</i>).

Q.63	A steady two-dimensional flow field is specified by the stream function
	$\psi = kx^3y$,
	where x and y are in meter and the constant $k = 1 \text{ m}^{-2} \text{ s}^{-1}$. The magnitude of acceleration at a point $(x, y) = (1 \text{ m}, 1 \text{ m})$ is m/s ² (round off to 2 decimal places).











Q.65	During open-heart surgery, a patient's blood is cooled down to 25 °C from 3' using a concentric tube counter-flow heat exchanger. Water enters the exchanger at 4 °C and leaves at 18 °C. Blood flow rate during the surger 5 L/minute.							
	Use the following fluid properties:							
	FluidDensity (kg/m³)Specific heat (J/kg-K)							
	Blood 1050 3740 Water 1000 4200							
Effectiveness of the heat exchanger is (round off to 2 decimal								





Q. No.	Session	Question	Subject	Key/Range	Mark
		Туре	Name		
1	7	MCQ	GA	D	1
2	7	MCQ	GA	A	1
3	7	MCQ	GA	С	1
4	7	MCQ	GA	В	1
5	7	MCQ	GA	A	1
6	7	MCQ	GA	В	2
7	7	MCQ	GA	A	2
8	7	MCQ	GA	В	2
9	7	MCQ	GA	A	2
10	7	MCQ	GA	MTA	2
11	7	MCQ	ME	A	1
12	7	MCQ	ME	В	1
13	7	MCQ	ME	A	1
14	7	MCQ	ME	A	1
15	7	MCQ	ME	A	1
16	7	MCQ	ME	A	1
17	7	MCQ	ME	В	1
18	7	MCQ	ME	A	1
19	7	MCQ	ME	В	1
20	7	MCQ	ME	В	1
21	7	MCQ	ME	С	1
22	7	MCQ	ME	D	1
23	7	MCQ	ME	В	1
24	7	MCQ	ME	С	1
25	7	MCQ	ME	D	1
26	7	MSQ	ME	A,B	1
27	7	MSQ	ME	A,B,D	1
28	7	MSQ	ME	B,D	1
29	7	MSQ	ME	A,B,D OR A, B	1
30	7	MSQ	ME	B,C	1
31	7	NAT	ME	10 to 10	1
32	7	NAT	ME	2.62 to 2.70	1
33	7	NAT	ME	27.00 to 30.00	1
34	7	NAT	ME	404.00 to 414.00	1
35	7	NAT	ME	210 to 225	1
36	7	MCQ	ME	A	2
37	7	MCQ	ME	A	2
38	7	MCQ	ME	A	2
39	7	MCQ	ME	A	2
40	7	MCQ	ME	A	2
40	7	MCQ	ME	A	2
41 42	7	MCQ	ME	B	2
42	7		ME	С	2
		MCQ			
44	7	MCQ	ME	В	2





45	7	MCQ	ME	C	2
46	7	MSQ	ME	A,B	2
47	7	NAT	ME	0.17 to 0.19	2
48	7	NAT	ME	7.90 to 8.70	2
49	7	NAT	ME	18 to 18	2
50	7	NAT	ME	5.70 to 5.80	2
51	7	NAT	ME	0.24 to 0.26	2
52	7	NAT	ME	-0.062 to -0.058	2
53	7	NAT	ME	600 to 600	2
54	7	NAT	ME	2570.0 to 2576.0	2
55	7	NAT	ME	30.0 to 32.0	2
56	7	NAT	ME	340 to 360	2
57	7	NAT	ME	10.5 to 10.9	2
58	7	NAT	ME	520 to 520	2
59	7	NAT	ME	110 to 110	2
60	7	NAT	ME	1.12 to 1.24	2
61	7	NAT	ME	2620.00 to 2630.00	2
62	7	NAT	ME	4780 to 4825	2
63	7	NAT	ME	4.20 to 4.28	2
64	7	NAT	ME	315 to 323	2
65	7	NAT	ME	0.40 to 0.44	2